


# TECHNICAL DATA SHEET

# SECUMAX 564

NO. 564001



Safe special ground - maximum safety
The cutting edges are not angled, but
straight ground. This means: No danger for
your fingers. Therefore our safety scissors
all carry the name SECUMAX = maximum
safety.



### SAFETY SCISSORS WITH LONG CUTTING EDGES AND FINGER-FRIENDLY SPECIAL GRINDING.

Order No. 564001.00

## Thumbs up – for very long cuts.

The SECUMAX 564 is characterized by its thumb opening and its extra-long edge, which also makes an ideal support surface. These safety scissors enable you to completely control your work. Moreover, you need fewer cuts to complete the job of cutting through cardboard, paper, foil, fabric and much more. Highest safety guaranteed by the special sharpening of the cutting blades and the rounded tips.

## Sharp, but not dangerous!

Take a good look at the cuts. Noticed anything? None of them have been cut at an angle, as all of the cuts are at right-angles. Therefore you cannot cut yourself, only the large range of potential materials.

### Non-rusting stainless steel

You will be able to use your scissors for a very long time as the metal parts are made from non-rusting stainless steel. The handles have been coated in a plastic reinforced with fibreglass. Another guarantee for a long service life.

## Comfortable working

The experts call them "eyes" and these are the two openings in which you insert your fingers to securely hold the scissors. The "soft-grip" on the insides also helps to ensure comfortable and non-slip working.

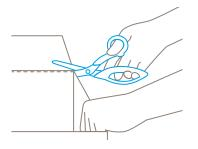
### Extra-long cutting edges

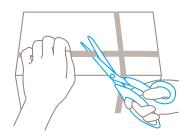
Fast and controlled – you will cut through easily using the SECUMAX 564 Fast, thanks to the long cutting edges. Controlled, as the entire length from the finger opening to the tip can be used as a support surface.

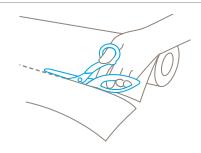
### Sturdy connection

A matter of course for quality scissors: Both of the cutting edges are held together by a real screw. This ensures stable cohesion and permanent high cutting power.

01/03







# PRODUCT FEATURES

### Technical features



Maximum safety



Very ergonomic



Cutting edge length (80 mm)



Soft-grip



For right and left hander



Heavy-duty



stainless

### Main cutting materials



Cardboard: up to 2-ply



Plastic strapping band





Layers of foil or paper



Textile, material



Yarn, cord



Wrapping, stretch, and shrink foil



PVC

### **SERVICES OFFERED**



Training video



Technical data sheet



Consulting service

# PRODUCT AND PACKAGING DETAILS

Order No.

Knife size (L x W x H)

Weight knife **Basic material**  NO. 564001.00

218 x 12 x 82 mm

93.0 g

Stainless steel

Packaging unit (PU)

Size (PU)

Weight (PU)

EAN Code (PU)

Quantity in outer pack

Weight outer pack

EAN Code outer pack

Customs tariff number

1 on self-service card

110 x 250 mm

112.0 g

4002632921322

10 scissors

1216.8 g

4002632972645

82130000

#### SECURITY ADVICE

Please read these instructions and keep them safe so that you can use your new MARTOR scissors safely and in the best possible way.

- 1. Usage advice: Always use the Safety Scissors with great caution, even though it looks like the protected cutting edge of the scissors fundamentally offers protectionfrom cut and stab injuries. Please only use the scissors for the above-mentioned materials in an appropriate fashion and always carefully. With this in mind, respect the correct handling and usage of the Safety Scissors. Any other usage can lead to damaging the product or even other nearby items. Through inappropriate usage, e.g. knocks, bangs or falling from even a low height, the scissors can become damaged. In particular, the scissors must not be used in a way that can cause a crushing hazard to the hands or other limbs. Always guide the Safety Scissors in a straight line away from you and keep them at a constant suitable angle.
- **2. Storage/Nonuse of the scissors:** When you are not using the scissors, keep them in a safe place. If the scissors are visibly damaged, do not use them.
- **3. Care advice:** Protect the scissors from moisture and heat and store in a dry place. From time to time, put a drop of oil in the screw slots so that the cutting action remains smooth.

CAUTION: No liability will be assumed for consequential losses. Subject to technical changes and errors! This scissor does not belong in the hands of children!

### **ACCESSORIES**

BELT HOLSTER M WITH CLIP NO. 9921



What do you do with your cutting tools when you are not actually using them? The MARTOR BELT HOLSTER M is a robust holder that allows you to carry all midsize MARTOR knives as well as our safety scissors at all times. In addition, the interior and exterior pockets are designed to allow you to load different tools: for example you can carry an extra safety knife, a pen and a pack of blades. The MARTOR BELT HOLSTER is the ideal place to stow your tools safely when moving from A to B - and have them at hand, as soon as they are required.

03/03

### MANUFACTURER